Collaborative Learning for Faster StyleGAN Embedding

Shanyan Guan

shyanguan@sjtu.edu.cn

Ying Tai yingtai@tencent.com Bingbing Ni nibingbing@sjtu.edu.cn

Feida Zhu zhufeida@connect.hku.hk Feiyue Huang garyhuang@tencent.com Xiaokang Yang xkyang@sjtu.edu.cn

Abstract

The latent code of the recent popular model Style-GAN has learned disentangled representations thanks to the multi-layer style-based generator. Embedding a given image back to the latent space of StyleGAN enables wide interesting semantic image editing applications. Although previous works are able to yield impressive inversion results based on an optimization framework, which however suffers from the efficiency issue. In this work, we propose a novel collaborative learning framework that consists of an efficient embedding network and an optimization-based iterator. On one hand, with the progress of training, the embedding network gives a reasonable latent code initialization for the iterator. On the other hand, the updated latent code from the iterator in turn supervises the embedding network. In the end, high-quality latent code can be obtained efficiently with a single forward pass through our embedding network. Extensive experiments demonstrate the effectiveness and efficiency of our work.

1. Introduction

Generative Adversarial Networks [12] has been widely applied in various image processing tasks to synthesize realistic images, such as image-to-image [15, 42, 42, 37, 25], and semantic attribute editting [8, 23, 33, 30, 24]. With the rapid progress of high-quality image generative models [17, 18, 19], reusing a well-trained model as tools for image manipulation has attracted more attention in the computer vision community. Particularly, inspired by Adaptive Instance Normalization (AdaIN) [14], the StyleGAN [18] exposes multi-layer intermediate latent codes to control the image synthesis process. The intermediate latent space is shown to contain disentangled semantics [18]. As a result, once inverting the given image to the latent code of Style-GAN, we can make the semantic modification to the given image by editing the corresponding latent code.

There have been several optimization-based ap-

proaches [1, 2, 4] that attempt to embed a given image into the StyleGAN latent space. Specifically, they start from an initialized latent code, and then optimize the latent code to minimize the difference between the input image and the synthesized image through error back-propagation. Although they got reasonable embeddings of the input images, there still exist two main drawbacks: (1) The optimization procedure is time-consuming, which at least takes several minutes on a modern GPU. (2) The final result is sensitive to the choice of the initialization.

Alternatively, we shift our efforts towards training an embedding network to learn the inverse mapping from the image space to the latent space. Once trained, the embedding can be done in real-time, without any initialization need on the latent code. However, training such an embedding network is not trivial since it should be able to infer reasonable latent codes for a wide range of images. Besides, the conventional image/feature-level constraints (*i.e.* MSE loss and Perceptual loss [16]) between the input image and the reconstructed images from the embedded latent codes are not strong enough to guide the embedding network. As shown in Fig. 1, the reconstructed images vary obviously with the input images. We also have tried to finetune the synthesis network of StyleGAN along with training, which turned out to be a useless attempt.

In this paper, we propose a novel collaborative learning framework for efficient image embedding. The framework consists of an embedding network and an optimizationbased iterator. These two components cooperate tightly to form one training loop. Given one training sample, the embedding network firstly infers its latent code, which is further used to initialize the iterator. Then, the iterator optimizes the latent code to an optimum. The updated latent code, together with the image/feature-level losses, is utilized to supervise the embedding network. With the progress of training, the embedding network learns to generate more accurate latent code, which also accelerates the optimization steps inside the iterator. As shown in Fig. 1, our method greatly improves the quality of the embedded latent codes.




Figure 1. Evalution on the effect of latent-level loss \mathcal{L}_w (Eq. 4). The results demonstrate that only use image/feature-level losses, without the supervision on the latent code, is not enough to accurately inverts images into the latent space of StyleGAN, whether the generator is trained together or not. We set three baselines illustrated as follows. MSE: training the embedding network with MSE loss. MSE + LPIPS: training the generator of StyleGAN together with the embedding network using MSE loss and LPIPS [38]. *MSE + LPIPS: training the generator of StyleGAN together with the embedding network using MSE loss and LPIPS.

Moreover, we propose a new embedding network structure. We design two separate encoders inside the embedding network to encode the face identities and face attributes information, respectively. The identity features and attribute features are merged carefully through denormalization operation. Finally, a regressor is used to map the merged features to the latent code.

We summarize the contribution of our approach as follows:

(1) We propose a novel collaborative learning framework to train our embedding network in unsupervised case.

(2) The carefully-designed embedding network is able to map real images into the latent space of StyleGAN effectively and efficiently.

(3) With similar performance. our model is about 500 times faster than the current efficient model. Moreover, broad semantic manipulation applications have been explored to demonstrate the potential of our approach.

2. Related Work

Embedding of Generative Models. Generative models usually use adversarial training to generate high-resolution images from latent codes [31, 17, 27, 5]. The latent space may exhibit meaning properties that control the attributes of generated data. However, the ability to find an effective latent code that reconstructs a given image is not ensured for GANs [9]. Recently, optimization-based methods, *e.g.* Image2StyleGAN and Image2StyleGAN++[2, 1] successfully embedded images into the latent space of StyleGAN [18]

and showcased interesting applications by manipulating the latent code. Besides, Karras et al. introduced StyleGAN2 [19] which further improved the quality of the matching latent code. However, these optimization-based methods share the same drawback of high computation complexity, which takes several minutes on a modern GPU. In contrast, our embedding network only takes less than 1 second in a single forward pass, which is about 500 times faster.

Collaborative Learning Works. The main idea of Collaborative Learning is to build share learning branches to obtain more informative features. Previous works can be split into two categories. One is to simultaneously train multi-head models and then merge their features to obtain more useful features [35, 34]. Another is to unsupervised train a model by excavate the same concepts from different environment, which has been used in various task, e.g. image classification [7, 3, 41], unsupervised domain adaptation [40], subspace clustering [39] and reinforcement learning [21]. However previous works are mainly designed to learn semantic features but fail to be applied in the image inverting task since it explicitly requires pixel-level inverting. Instead, our collaborative learning framework first to combine the deep learning model with the optimization-based approach to realize the non-trivial StyleGAN inverting task with pixel-level accuracy.

3. Methodology

Given a real image, our goal is to efficiently learn its latent code in StyleGAN latent space, from which we can

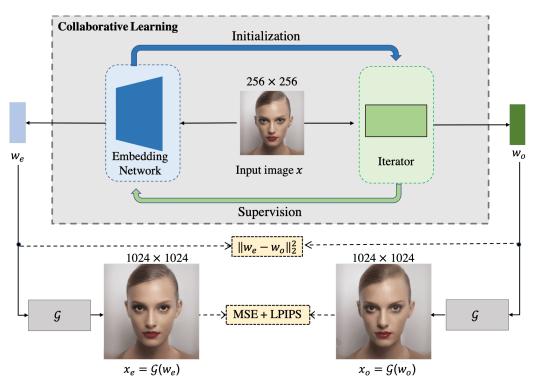


Figure 2. The overview of our colleborative learning framework. Given an input image x in 256×256 resolution, the embedding network generates its latent code w_e , which is then send to as the initialization of the iterator. The output of iterator w_o in turns supervise the training of the embedding network, using MSE loss, LPIPS loss and latent code loss $||w_e - w_o||_2^2$.

realize various semantic image modification in real-time. Considering the consensus in previous works [2, 4, 1], we chose the $W+ \in \mathbb{R}^{18\times512}$ space [2] as the target latent space. To achieve this goal, we propose a collaborative learning framework shown in Fig. 6, which consists of an embedding network and an optimization-based iterator. Given an image, the embedding network generates its latent code, which is then sent to initialize the iterator. After iterative optimization, the final output of iterator in turn feedbacks to the embedding network as supervision.

In the following, we first introduce the iterator (Sec. 3.1), and then describe embedding network (Sec. 3.2). Finally, we illustrate the details of our collaborative learning framework and discuss its characteristics (Sec. 3.3).

3.1. Iteraor: Optimization-Based Embedding Approach

The iterator in our collaborative learning framework has the same design with Image2StyleGAN but has two differences: (1) the initialization comes from the embedding network, instead of a mean latent code. (2) We replace the Perceptual loss with LPIPS loss [38] since we empirically observed better effect (as shown in Fig. 3). Specifically, starting from the initialization, the iterator searches for the optimal latent code w_o by minimizing the MSE and LPIPS losses between the given image x and the generated image




Figure 3. Visual comparison against the effects of losses in the iterator. We can clearly observe that only using MSE loss, the inverted images are blurred. After adding Perceptual loss, the inverted results are more clear, but the artifacts still exist, *e.g.* the glasses in the first column. Replacing the perceptual loss with LPIPS loss, the inverted image is more clear and complete than using Perceptual and MSE losses.

from the optimized latent code. The objective function for

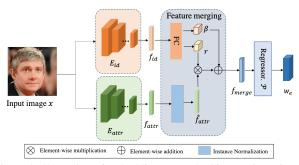


Figure 4. Illustration of embedding network. Given an input image x, the embedding network learns to map it to a latent code w_e .

the iterator is:

$$\mathcal{L}_{opt} = ||\mathcal{G}(w) - x||_2^2 + \alpha \Phi(\mathcal{G}(w), x), \qquad (1)$$

where $w \in W+$ is the latent code to be optimized, \mathcal{G} is a frozen generator of StyleGAN pretrained on FFHQ dataset [18], $\Phi(\cdot)$ is the LPIPS loss [38], and the loss weight α is set as 1.

Weakness. Although the iterator can get a good fit by minimizing \mathcal{L}_{opt} , it's too slow to limit its wider applications in practice and is also sensitive to the initialization which leads to unstable performance.

3.2. Embedding Network

Fig. 4 exhibits the structure of the embedding network. The embedding network mainly consists of three components: (1) the identity encoder E_{id} to extract identity from the input image x, (2) the attribute Encoder E_{attr} to extract attributes from the input image x, and (3) the latent code regresser \mathcal{P} to map extacted feature to a latent code $w_e \in W+$.

We use a pretrained Arcface model [10] except the final fully-connected layer as identity encoder, and the identity feature is defined as $f_{id} = E_{id}(x;\theta_1)$, where θ_1 denotes the parameters of E_{id} . Pretraining on large scale of face data , Arcface model can provide representative identity feature. The attribute encoder is the first five convolutional stages of ResNet-50 [13], and the attribute feature is written as: $f_{attr} = E_{attr}(x;\theta_2)$, where the θ_2 denotes the parameter of E_{attr} . Inspired from SPADE [28] and StyleGAN [18], we merge the identity feature and the attribute feature though denormalization operation. After that the regressor \mathcal{P} , a tree-connected structure [32], maps the merged feature f_{merge} to the latent code w_e . Next we introduce the feature merging process.

Let the size of attribute feature f_{attr} be $C \times H \times W$, where C is the number of channels and $H \times W$ is the spatial dimension. We perform instance normalization [36] on f_{attr} :

$$\hat{f}_{attr} = \frac{f_{attr} - \mu}{\sigma} \tag{2}$$

where $\mu \in \mathbb{R}^C$ and $\sigma \in \mathbb{R}^C$ are the means and standard deviation of f_{attr} along channel dimension. Then we intergrate the identity feature f_{id} by denormalization, which is formulated as:

$$f_{merge} = \gamma * \hat{f}_{attr} + \beta \tag{3}$$

where $\gamma \in \mathbb{R}^C$ and $\beta \in \mathbb{R}^C$ are two modulation parameters generated from f_{id} through a fully-connnection layer.

Weakness. Without the direct supervision of latent codes and using only the image/feature-level losses (*e.g.* MSE and/or LPIPS loss), it is difficult for the embedding network to map the image to the latent space accurately. Since the AdaIN mechanism of StyleGAN takes statistics as input, the gradient from StyleGAN through image/feature-level losses can only let the embedding network map the approximate content of the image to the latent space, but not all the details, as shown in Fig. 1.

3.3. Collaborative Learning Framework

Fig. 6 shows an overview of the collaborative learning framework. Given a real image x, the embedding network maps it to the latent code w_e . Then w_e is used to initialize the iterator. The iterator is time-consuming if it starts from a mean latent code but can be accelerated if initiated by a more proper latent code. This point is one of the foundations of our framework. Next, the optimized latent code w_o from the iterator in turn supervises the embedding network to produce more accurate latent codes. Two modules form a positive cycle to promote together and thus bypass the need for paired latent codes. The results of iterator supervise the embedding network on latent code level:

$$\mathcal{L}_{\boldsymbol{w}} = ||\boldsymbol{w}_e - \boldsymbol{w}_o||_2^2, \tag{4}$$

image level (i.e., MSE loss):

$$\mathcal{L}_{mse} = ||\boldsymbol{x}_e - \boldsymbol{x}_o||_2^2, \tag{5}$$

and feature level (*i.e.*, LPIPS loss):

$$\mathcal{L}_{per} = \Phi(\boldsymbol{x}_e, \boldsymbol{x}_o) \tag{6}$$

where $\boldsymbol{x}_e = \mathcal{G}(\boldsymbol{w}_e)$ and $\boldsymbol{x}_o = \mathcal{G}(\boldsymbol{w}_o)$ are generated from \boldsymbol{w}_e and \boldsymbol{w}_o by the StyleGAN generator \mathcal{G} .

Learning. In summary, the total loss function of embedding network is:

$$\mathcal{L} = \lambda_1 \mathcal{L}_{mse} + \lambda_2 \mathcal{L}_{per} + \lambda_3 \mathcal{L}_{\boldsymbol{w}} \tag{7}$$

where $\{\lambda_1, \lambda_2, \lambda_3\}$ are the loss weights. The loss function of the iterator is \mathcal{L}_{opt} (Eq. 1). We run the iterator 100 steps for each training batch. In addition, during the training, the iterator may produce worse optimization results than before. In order to ensure the embedding network with the most accurate supervision signal, we adopt a *cache mechanism* to save the best results. If the current optimization is better than the cache, we take it as the new supervision, but if it is worse, we ignore it.

Characteristics. (1) In previous works [2, 4, 1], the optimization is very slow since they use a mean latent code as initialization. In contrast, we provide a more reasonable latent code from the embedding network, which greatly speeds up the optimization. (2) In our framework, the embedding network cooperates tightly to form a self-improved training loop. That is, the more accurate w_o can supervise the embedding network to learn to embed images better, meanwhile the more reasonable w_e from the embedding network lead the iterator to produce w_o that is closer to the optimal. Detailed analysis and evaluation can be found in Sec. 4.2.

Difference to the Off-line Pipeline. The off-line pipeline, which uses the iterator to find out the latent representation of all images before training, which we regard to be inefficient and impractical for large-scale datasets. Refer to the reported time cost in Image2StyleGAN [2], it's time-consuming for the off-line iterator to get satisfactory results when taking the mean latent code as initialization, and it gets lots of artifacts if the optimization steps are shortened. Instead, our online updating idea bypasses the dilemmas for the fact that we can dynamically provide better initializations to the iterator.

4. Experiments

Implementation. For each face image, we first crop and align the face following the the StyleGAN [18] setting, and then resize them to 256×256 . We implement our framework with PyTorch library [29]. In all experiments, we use the Adam optimizer [20] with lr = 0.0001 and $(\beta_1, \beta_2) = (0.5, 0.999)$. Please refer to the Supp. Mat. for more details about the network architectures and training procedures.

We evaluate our framework on two datasets: CelebA-HQ [17] and CACD [6], which represent challenges in different aspects. CelebA-HQ is a high-definition dataset, which contains 30,000 images in 1024×1024 resolution. CACD has more than 160,000 images of low-quality images. For each dataset, 80% images are randomly selected

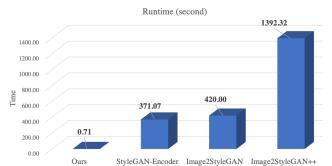


Figure 5. Evaluation of the runtime (second). Compare with stateof-the-arts approaches, our method is the most efficient model, which infer the embedded latent code in less than one second. Besides, StyleGAN-Encoder is faster than Image2StyleGAN thanks to the better initialization provided from the pretrained ResNet-50. Keeping the same config in Image2StyleGAN, we statistic the runtime in a Tesla V100 GPU. Notice that the runtime of Image2StyleGAN here is the official report in their paper (about 7 minutes).

as the training set while the remaining images are used as the testing set.

Metrics. The emphasis of our framework is to accelerate the Image2StyleGAN embedding procedure meanwhile make the inverted image similar to the input image. Consequently, we comprehensively evaluate the effect of our framework in three aspects: (1) runtime, (2) pixel-level similarity measured through Peak Signal-to-Noise Ratio (PSNR) and SSIM, (3) perceptual-level similarity measured through LPIPS that is consistent with human perception.

Evaluation Setup. We compare our method with StyleGAN-Encoder [4], Image2StyleGAN [2] and Image2StyleGAN++ [1]. Image2StyleGAN and StyleGAN-Encoder have the similar optimization framework. Image2StyleGAN takes the mean latent code as initialization while StyleGAN-Encoder takes the output of a pretrained ResNet-50 model [13]. Different from Image2StyleGAN and StyleGAN-Encoder, Image2StyleGAN++ not only optimizes the latent code but also optimizes the noise variables in the synthesis network of StyleGAN. Since Image2StyleGAN and Image2StyleGAN++ haven't published their codes, we implemented their methods with PyTorch. For a fair comparison, we exactly follow their experimental setup and do not change their training procedure. The codes are also included in the supplementary material for the check.

4.1. Comparison against state-of-the-art Methods

In this section, our goal is to verify whether our model is faster than the state-of-the-art (SOTA) methods meanwhile achieves competitive embedding accuracy.

	CelebA-HQ			CACD		
	PSNR (dB) (†)	SSIM (†)	LPIPS (\downarrow)	PSNR (dB) (†)	SSIM (†)	LPIPS (↓
Image2StyleGAN	29.72	0.75	0.18	31.39	0.80	0.12
StyleGAN-Encoder	32.08	0.85	0.18	33.10	0.85	0.11
Image2StyleGAN++	32.46	0.90	0.22	34.40	0.90	0.15
Ours	31.47	0.83	0.16	32.05	0.83	0.11

Table 1. Quantitative comparison of different embedding methods in terms of PSNR, SSIM, and LPIPS. The results indicate that our model achieves competitive performance. However, our model is about **500** times faster than the most efficient model.

Runtime: For more convincing experimental results, the experiments are conducted on the same Tesla V100 GPU, and we directly cite the official runtime of Image2SytleGAN reported in their paper. The runtime of our method and previous methods are reported in Fig. 5, which clearly demonstrates the efficiency of our method. In contrast, optimization-based approaches are slow due to hundreds of optimization iterations. Image2StyleGAN++ [1] is even slower since it needs to optimize extra noise variables.

Quantitative Evaluation: Quantitative evaluation results are reported in Tab. 4.1. For real images the have no paired latent codes, the most straightforward and fair scheme to evaluate the embedding accuracy is directly measuring the similarity between the input image and the generated image from the inverted latent code. Consequently, we comprehensively compare the inverting effect from pixel-level metric to perceptual metric, whose results are reported in Tab. 4.1. From Tab. 4.1 we have serval observations:

- 1. StyleGAN-Encoder performs better than Image2StyleGAN in all metrics. This is because StyleGAN-Encoder takes a customized initialization from a fine-tuned ResNet50 model for each image rather than a constant mean latent code.
- The Image2StyleGAN++ achieves the best results in terms of PSNR and SSIM, but does not perform well in terms of LPIPS. We think the reason is that it only uses MSE loss but ignores to reduce the perceptualaware error during noise optimization.
- 3. Our method achieves the lowest LPIPS error and competitive performance in terms of PSNR and SSIM, compared with previous SOTA methods.

Qualitative Evaluation. A more detailed visual comparison between our method and previous methods is shown in Fig. 6. Please refer to the supplemental material for more examples. The reconstructed images from the embedded latent codes, inferred by our method, are as close to the input images as the SOTA methods. It is worth to mention that our method infers the embedded latent code in less than one second, greatly faster than the previous methods.

	CelebA-HQ			CACD				
	$\overline{\text{PSNR}(\text{dB})(\uparrow)}$	$SSIM\left(\uparrow\right)$	LPIPS (\downarrow)	$\overline{\text{PSNR}(\text{dB})(\uparrow)}$	$SSIM\left(\uparrow\right)$	LPIPS (1)		
iterator started from \overline{w} iterator started from \mathcal{H}	31.43 33.01	0.79 0.86	0.13 0.10	34.14 35.96	0.84 0.92	0.08 0.06		
Table 2. Qualitative ablation study whether the embedding net								
work can improves the upper-bound of the iterator's performance								
work can improv	es une app		na or ui	e nerator i	perror	manee		

	CelebA-HQ			CACD		
	PSNR (dB) (†)	$SSIM\left(\uparrow\right)$	LPIPS (\downarrow)	$\overline{\text{PSNR}\left(\text{dB}\right)\left(\uparrow\right)}$	$SSIM\left(\uparrow\right)$	LPIPS (\downarrow)
w/o iterator	29.00	0.71	0.31	29.36	0.72	0.30
Ours	31.47	0.83	0.16	32.05	0.83	0.11

Table 3. Qualitative ablation study on the effect of the iterator on the embedding network. The baseline is that without (w/o) the iterator, we directly supervise the embedding network using the MSE and Perceptual loss between the input image x and the generated image x_e from the output w_e of the embedding network.

4.2. Ablation Study

The Effect of Initialization on the Iterator. To examine that better initialization leads to faster convergency and better optimization results, we compare the effect of optimization using three different initialization schemes: random initialization (*i.e.* Random), initialized by a mean latent code (*i.e.* Mean), and initialized by the output by our embedding network (*i.e.* Ours). We choose the optimization results of step 10, step 20, step 50 and step 100 to show the trend of the optimization procedure. Quantitative comparison results plotted in Fig. **??** demonstrates that:

- 1. Since the embedding network provides accurate initialization, the iterator fastly converges to the optimum at the early stage. This indicates that the better initialization makes the iterator more easily to find the optimal latent code.
- 2. Analyzing the PSNR and SSIM, random initialization and average initialization have similar performance. However, recently several works [26, 11, 22, 38] argue that PSNR and SSIM are not convincing enough to measure the similarity between the input image and the generated image. To this end, we more concerned about the LPIPS metric. The average initialization achieves a higher LPIPS score which indicates its results are more acceptable for human perception.

Moreover, the visualization example in Fig 7 also supports the qualitative results that better initialization leads to better optimization results, and faster convergency.

The Evaluation on the Effect of Collaborative Learning.

We conduct comparative experiments from two aspects. On the one hand, to verify whether the embedding network can




Figure 6. Quantitative comparasion with baselines on CACD and CelebA-HQ datasets.




Figure 7. Qualitative comparison with different intilization schme. The random initilization produce terrible results since it's easy to produce abnormal latent code that mismatch the distribution of the latent space of StyleGAN.

improve the upbound of the iterator, we compare the iterator started from the output of out embedding network \mathcal{H} (*i.e.*, iterator started from \mathcal{H}) against the iterator started from a mean latent code \bar{w} (*i.e.* iterator started from \bar{w}). The upper-bound is termed as the performance at the step 5,000, following the setting in Image2StyleGAN. As reported in

	CelebA-HQ			CACD		
	$\overline{\text{PSNR}(\text{dB})(\uparrow)}$	$SSIM\left(\uparrow\right)$	LPIPS (\downarrow)	PSNR (dB) (†)	SSIM (†)	LPIPS (\downarrow)
Ours w/o disentengle learning	29.93	0.77	0.20	30.30	0.78	0.17
Ours	31.47	0.83	0.16	32.05	0.83	0.11
T-11- 4 Ourslided			· · · · · · · · · · · · · · · · · · ·	ff + -	£ 1:	1 -

Table 4. Qualitative ablation study on the effect of disentangle learning. The baseline is to ablates disentangled peoduces, and directly using an Resnet encoder.

Tab. 4.2, the iterator started from \mathcal{H} has higher upper-bound than the iterator started from \bar{w} . On the other hand, we ablate the iterator to examine its effect on the embedding network. The qualitative results are exhibits before in Fig. 1 (*i.e.*, MSE+LPIPS). Here we report the quantitative results in Tab. 4.2. The embedding model without iterator takes the MSE loss and LPIPS loss between the input image and the generated image as supervision. From Tab. 4.2, we can observe that the performance of our full model improves a lot, thanks to the supervision on latent code provided from the iterator.




Figure 8. The effect of face morphing. We gradually morph the left image to the right image by blending their latent codes. The blending parameter λ changes from 0 to 1.



Figure 9. Feature disentanglement visualization. Given one image x_{id} providing ideneity and another image x_A providing attribute, we visualize their merged results by our embedding network. From the resulst, we observe that /the merged results preserve the attribute feature (*e.g.* hairstyle, pose, mustache *etc.*) from x_A meanwhile it transfers the identity features (*e.g.* face shape and facial features *etc.*) from x_{id} .



Figure 10. The effect of Image colorization. The color image provides tones to colorize the grayscale images.

The Effect of Disentangled Encoders. To evaluate the effect of disentanglement learning, we replace the disentangled encoder and the feature merging operation with one Resnet encoder. As shown in Tab. 4.2, our model equipped with disentangle learning has higher performance, which mainly benefits that disentangling identity feature learning and attribute learning reduce the dimension of the learning space of encoders. Moreover, we examine the effect of disentangled feature by visualization, as shown in Fig. 9. Specifically, we extract the identity feature and attribute feature from two images respectively, and then obtain their merged results using our embedding model. From the results, we can observe that the results can preserve the attribute-wise feature from attribute image, like hairstyle, pose, mustache *etc.*, meanwhile transfer the identity-wise

features, like face shape and facial features etc.

5. Applications

Previous works have demonstrated that the latent code of StyleGAN has explicitly disentangled semantic features, which is feasible for semantic image editing. InterfaceGAN has explored the attribute manipulation application based on editing the latent coder of StyleGAN. Here we additionally introduce other interesting applications below to further prove the significance of the real-time embedding network.

Image Colorization. As shown in Fig. 10, given a color image providing tones, we can naturally colorize the grayscale images through a style-mixing operation. Specifically, we replace the last 10 layers of the latent codes corresponding to the grayscale image with the last 10 layers of the latent codes of the color image.

Face Morphing. Face morphing is very valuable in video social field. Here we propose a light approach to realize morphing effect realtime in 1024×1024 resolution, shown in Fig. 8. Specifically, given two images, we use our embedding model to extract their latent codes respectively, denoted as w_1 and w_2 . Then we compute the intermidiate latent code w follow the function: $w = \lambda w_1 + (1 - \lambda)w_2$.

6. Conclusion

In this work, we propose a collaborative learning framework with a carefully feature disentangle structure to learning an efficient embedding network in an unsupervised case, which enables real-time StyleGAN-based semantic image editing applications. Extensive experiments indicate that our embedding network is much faster than previous SOTA approaches while having a competitive performance with them.

References

- Rameen Abdal, Yipeng Qin, and Peter Wonka. Image2stylegan++: How to edit the embedded images? arXiv preprint arXiv:1911.11544, 2019.
- [2] Rameen Abdal, Yipeng Qin, and Peter Wonka. Image2stylegan: How to embed images into the stylegan latent space? In *Proceedings of the IEEE International Conference* on Computer Vision, pages 4432–4441, 2019.
- [3] Tanmay Batra and Devi Parikh. Cooperative learning with visual attributes. *arXiv preprint arXiv:1705.05512*, 2017.
- [4] Peter Baylies. Stylegan-encoder. https://github. com/pbaylies/stylegan-encoder, 2019.
- [5] Andrew Brock, Jeff Donahue, and Karen Simonyan. Large scale gan training for high fidelity natural image synthesis. arXiv preprint arXiv:1809.11096, 2018.
- [6] Bor-Chun Chen, Chu-Song Chen, and Winston H Hsu. Cross-age reference coding for age-invariant face recognition and retrieval. In *European conference on computer vision*, pages 768–783. Springer, 2014.
- [7] Ting Chen, Simon Kornblith, Mohammad Norouzi, and Geoffrey Hinton. A simple framework for contrastive learning of visual representations. *arXiv preprint arXiv:2002.05709*, 2020.
- [8] Yunjey Choi, Minje Choi, Munyoung Kim, Jung-Woo Ha, Sunghun Kim, and Jaegul Choo. Stargan: Unified generative adversarial networks for multi-domain image-to-image translation. In *Proceedings of the IEEE conference on computer vision and pattern recognition*, pages 8789–8797, 2018.
- [9] Antonia Creswell and Anil Anthony Bharath. Inverting the generator of a generative adversarial network. *IEEE transactions on neural networks and learning systems*, 30(7):1967– 1974, 2018.
- [10] Jiankang Deng, Jia Guo, Niannan Xue, and Stefanos Zafeiriou. Arcface: Additive angular margin loss for deep face recognition. In *Proceedings of the IEEE Conference* on Computer Vision and Pattern Recognition, pages 4690– 4699, 2019.
- [11] Emily L Denton et al. Unsupervised learning of disentangled representations from video. In Advances in neural information processing systems, pages 4414–4423, 2017.
- [12] Ian Goodfellow, Jean Pouget-Abadie, Mehdi Mirza, Bing Xu, David Warde-Farley, Sherjil Ozair, Aaron Courville, and Yoshua Bengio. Generative adversarial nets. In Advances in neural information processing systems, pages 2672–2680, 2014.
- [13] Kaiming He, Xiangyu Zhang, Shaoqing Ren, and Jian Sun. Deep residual learning for image recognition. In Proceedings of the IEEE conference on computer vision and pattern recognition, pages 770–778, 2016.
- [14] Xun Huang and Serge Belongie. Arbitrary style transfer in real-time with adaptive instance normalization. In *Proceedings of the IEEE International Conference on Computer Vision*, pages 1501–1510, 2017.
- [15] Phillip Isola, Jun-Yan Zhu, Tinghui Zhou, and Alexei A Efros. Image-to-image translation with conditional adversarial networks. In *Proceedings of the IEEE conference on*

computer vision and pattern recognition, pages 1125–1134, 2017.

- [16] Justin Johnson, Alexandre Alahi, and Li Fei-Fei. Perceptual losses for real-time style transfer and super-resolution. In *European conference on computer vision*, pages 694–711. Springer, 2016.
- [17] Tero Karras, Timo Aila, Samuli Laine, and Jaakko Lehtinen. Progressive growing of gans for improved quality, stability, and variation. arXiv preprint arXiv:1710.10196, 2017.
- [18] Tero Karras, Samuli Laine, and Timo Aila. A style-based generator architecture for generative adversarial networks. In *Proceedings of the IEEE Conference on Computer Vision* and Pattern Recognition, pages 4401–4410, 2019.
- [19] Tero Karras, Samuli Laine, Miika Aittala, Janne Hellsten, Jaakko Lehtinen, and Timo Aila. Analyzing and improving the image quality of stylegan. arXiv preprint arXiv:1912.04958, 2019.
- [20] Diederik P. Kingma and Jimmy Ba. Adam: A method for stochastic optimization. *Computer Science*, 2014.
- [21] Xiangyu Kong, Bo Xin, Yizhou Wang, and Gang Hua. Collaborative deep reinforcement learning for joint object search. In Proceedings of the IEEE Conference on Computer Vision and Pattern Recognition, pages 1695–1704, 2017.
- [22] Alex X Lee, Richard Zhang, Frederik Ebert, Pieter Abbeel, Chelsea Finn, and Sergey Levine. Stochastic adversarial video prediction. arXiv preprint arXiv:1804.01523, 2018.
- [23] Tingting Li, Ruihe Qian, Chao Dong, Si Liu, Qiong Yan, Wenwu Zhu, and Liang Lin. Beautygan: Instance-level facial makeup transfer with deep generative adversarial network. In Proceedings of the 26th ACM international conference on Multimedia, pages 645–653, 2018.
- [24] Ming Liu, Yukang Ding, Min Xia, Xiao Liu, Errui Ding, Wangmeng Zuo, and Shilei Wen. Stgan: A unified selective transfer network for arbitrary image attribute editing. In *Proceedings of the IEEE Conference on Computer Vision and Pattern Recognition*, pages 3673–3682, 2019.
- [25] Ming-Yu Liu, Thomas Breuel, and Jan Kautz. Unsupervised image-to-image translation networks. In Advances in neural information processing systems, pages 700–708, 2017.
- [26] Michael Mathieu, Camille Couprie, and Yann LeCun. Deep multi-scale video prediction beyond mean square error. arXiv preprint arXiv:1511.05440, 2015.
- [27] Takeru Miyato, Toshiki Kataoka, Masanori Koyama, and Yuichi Yoshida. Spectral normalization for generative adversarial networks. arXiv preprint arXiv:1802.05957, 2018.
- [28] Taesung Park, Ming-Yu Liu, Ting-Chun Wang, and Jun-Yan Zhu. Semantic image synthesis with spatially-adaptive normalization. In Proceedings of the IEEE Conference on Computer Vision and Pattern Recognition, pages 2337–2346, 2019.
- [29] Adam Paszke, Sam Gross, Soumith Chintala, Gregory Chanan, Edward Yang, Zachary DeVito, Zeming Lin, Alban Desmaison, Luca Antiga, and Adam Lerer. Automatic differentiation in pytorch. 2017.
- [30] Shengju Qian, Kwan-Yee Lin, Wayne Wu, Yangxiaokang Liu, Quan Wang, Fumin Shen, Chen Qian, and Ran He.

Make a face: Towards arbitrary high fidelity face manipulation. In *Proceedings of the IEEE International Conference on Computer Vision*, pages 10033–10042, 2019.

- [31] Alec Radford, Luke Metz, and Soumith Chintala. Unsupervised representation learning with deep convolutional generative adversarial networks. arXiv preprint arXiv:1511.06434, 2015.
- [32] Oliver Richter and Roger Wattenhofer. Treeconnect: A sparse alternative to fully connected layers. In 2018 IEEE 30th International Conference on Tools with Artificial Intelligence (ICTAI), pages 924–931. IEEE, 2018.
- [33] Yujun Shen, Jinjin Gu, Xiaoou Tang, and Bolei Zhou. Interpreting the latent space of gans for semantic face editing. *arXiv preprint arXiv:1907.10786*, 2019.
- [34] Lu Sheng, Dan Xu, Wanli Ouyang, and Xiaogang Wang. Unsupervised collaborative learning of keyframe detection and visual odometry towards monocular deep slam. In *Proceedings of the IEEE International Conference on Computer Vision*, pages 4302–4311, 2019.
- [35] Guocong Song and Wei Chai. Collaborative learning for deep neural networks. In Advances in Neural Information Processing Systems, pages 1832–1841, 2018.
- [36] Dmitry Ulyanov, Andrea Vedaldi, and Victor Lempitsky. Instance normalization: The missing ingredient for fast stylization. arXiv preprint arXiv:1607.08022, 2016.
- [37] Ting-Chun Wang, Ming-Yu Liu, Jun-Yan Zhu, Andrew Tao, Jan Kautz, and Bryan Catanzaro. High-resolution image synthesis and semantic manipulation with conditional gans. In Proceedings of the IEEE conference on computer vision and pattern recognition, pages 8798–8807, 2018.
- [38] Richard Zhang, Phillip Isola, Alexei A Efros, Eli Shechtman, and Oliver Wang. The unreasonable effectiveness of deep features as a perceptual metric. In *Proceedings of the IEEE Conference on Computer Vision and Pattern Recognition*, pages 586–595, 2018.
- [39] Tong Zhang, Pan Ji, Mehrtash Harandi, Wenbing Huang, and Hongdong Li. Neural collaborative subspace clustering. arXiv preprint arXiv:1904.10596, 2019.
- [40] Weichen Zhang, Wanli Ouyang, Wen Li, and Dong Xu. Collaborative and adversarial network for unsupervised domain adaptation. In *Proceedings of the IEEE Conference* on Computer Vision and Pattern Recognition, pages 3801– 3809, 2018.
- [41] Yi Zhou, Xiaodong He, Lei Huang, Li Liu, Fan Zhu, Shanshan Cui, and Ling Shao. Collaborative learning of semisupervised segmentation and classification for medical images. In *Proceedings of the IEEE Conference on Computer Vision and Pattern Recognition*, pages 2079–2088, 2019.
- [42] Jun-Yan Zhu, Richard Zhang, Deepak Pathak, Trevor Darrell, Alexei A Efros, Oliver Wang, and Eli Shechtman. Toward multimodal image-to-image translation. In Advances in neural information processing systems, pages 465–476, 2017.